February 5, 2020

How to update your achievement information in researchmap using TRIOS

We, the University of Tsukuba, manages achievement
information using TRIOS. However, since reviewers of
KAKENHI may use researchmap for evaluating your proposals,
we need to configure TRIOS to update data in researchmap.
These slides explain how to do it.

TRIOS Support Desk

To update users' achievement information in researchmap using TRIOS

Step 1: Check [Provide information to researchmap] boxp. 3Step 2: Set [open] status individually for each record top. 4"RM open".p. 4Step 3: Confirm [open] status using achievement list.p. 5Step 4: Set default settings for [open] statusp. 6

Once a month, users' achievement information (already confirmed by the researcher) will be transferred to researchmap.

2

Step 1: Check [Provide information to researchmap] box

Login to the TRIOS, select Basic information menu from Function select, and put a check in the [Provide information to researchmap] box. Finally push submit button.

Log out | Japapes

Function select	Home > Basic information				
operating	Basic informatio	n			10 V items/p
an Ir an A	Basic information				
	筋波 大郎 /	ツクバ タロウ	/ Tsukuba Taro	Provide information to Res	searchmap
searcher information	, ,		/ ISUKUDA TATO		
Basic information	Affiliation				
Career Academic background	Employment date	2016-04-01			NO
Degree					IMAGE
Research fields	Official title	Assistant Professor			IMAGE
Research keywords					
Research projects	Sex	Male	🗌 Open	RM not provide 🗸	
(competitive research	Birth date	1990-01-01	🗌 Open		
funds)	Employee Code	00000			
Licenses and	KAKEN ID	56784321	🗌 Open	RM not open 🗸	
qualifications Academic societies	Pen name			RM not provide 💙	
Honors & Awards	Pen				
search achievements	name(alphabetical character)				
Waiting confirmations(0)	Researcher		参照 Open		
Research achievements	Other	Other affiliation RM no	t provide 💙 🛛 Degree 🛛 RM not p	rovide 🗙	
(26)	Submit				
Cenato nove achievement					
f thore is n	o chock in		information t		1 how no
i there is no	о спеск іп	[Provide		o researchmap	J DOX, NO
rmation wil	l he provid	led to rese	earchman		
			cu ci i i up.		

Step 2:

Set [open] status individually for each record to "RM Open", which will send information to researchmap. (This sample is Bibliographic information screen)

Function select	Home > [Fスト] Fスト	論文1					and the second se		
is operating	【テスト】 テス	くト論文1							
- is operating	Bibliographic informa								
	* marked fields are n	equired.							
	Achievement	journal article 🗸	Language	japanese 🗸	1				
Researcher information	500 01035				1				
Basic information		Original	Peer review*	Reviewed V]		· · · ·		
Academic background	Article Title(original	【テスト】テスト論文	1						
Degree	language)*								
Research fields	Article Title(English)	テスト							
Research keywords	Journal	【テスト】テスト雑誌	1				0		
Research projects	Title(original language)*	(7AN) 7AN	1						
(competitive research	Journal Title(English)	1.00							
funds)	Publisher(origin								
Licenses and qualifications	al language)								
Academic societies	Publisher(Englis h)								
Honors & Awards	Publisher	L							
Research achievements	Address				_	 			
Waiting confirmations(0)	ISSN	0	ISBN		Volume	Issue			
Research achievements	Start page		End page		Page Count				
(26)	Publish Date	2017-05				 			
Create new achievement		Format: YYYY-MM							
Order by	Funding Agent and Number								
Search	DOI		ISI ID		Article Number	PubMed ID	····		
Educational and social	Abstract(original						~		
activities	language)						×		
Teaching							_		
Other educational activities	Abstract(English)								
Talks	Author								
Academic activities	Keywords(origin								
University Management	al language) Author								
Others activities	Keywords(Englis h)								
Individual settings	Note								
From administrator(0)		Open RM not pro	wide V	1		 	 — I I "		
Agent setting	Related		ovide V						
Data export	conference	ļ					0		
Help	Submit Cancel							4	

Confirm [open] status from the achievement list.

Step 3:

Select [Order by] of Research achievements from [Function select] to confirm the status of the records. Change the status if needed. Finally push Done button.

Function select	Home > Opened achievement list	
operating	Opened achievement list	
the second se	Achievement Class Article	
		Show row weights
earcher information	A REPRODUCTION	
asic information areer		Open
cademic background	Reversion and the second s	RM open 🗸
egree	→ →	✓ Open
esearch fields		RM open
esearch keywords	References and the second se	Kill Open
esearch projects(competitive		✓ Open
search funds)	A RUN PERMIT ALTER AN PATHONE ALTER A	RM open 🗸
censes and qualifications		
cademic societies	CONTRACTOR ACTIVATION	Open
	8*1*88738 (22)	RM open 🗸
earch achievements		
aiting confirmations(2) esearch achievements(367)	08.0%85,088.00.88	Open RM not open
reate new achievement	Brighten Course and Courses	KM not open
rder by		✓ Open
earch	NE-12000000000000000000000000000000000000	RM open 🗸
cational and social activities		
eaching		Open
ther educational activities	Press - D-PRESSEREENDERGENERGENERGEN	RM open 🗸
alks		✓ Open
cademic activities niversity Management	7.0.443.076X	RM open
thers activities	P1+0+2 - P+FFEC0###FMEE##6/g.12-02	iter open
vidual settings	All PARTING AND	✓ Open
om administrator(0)	N.S. BALANCY CARDY B. CHART	RM open 🗸
gent setting	A REPORTATION FOR DAMAGE	
ata export	T TO A REPORT OF THE AREA	Open
		RM open
		5

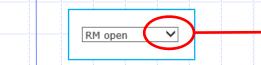
Step 4: Set default settings for [open] status

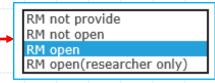
Select [Individual setting] screen from Function select, set [RM open] for Default public/private setting for researchmap. Finally push submit button.

	setting												
Basic setting													
黄疸川 内(あいたガワ!	CALCENT	inequire 1	the line line is	1								
Pen name													
	It public/private		levemente t	o "public"							or confirmed,		
	c/private settin	g RM open		~			iso automatica o open the ach				setting to "priv	ate" if you d	on't want
	searchmap		0.00				o open ure del	ine remember of		ttt flas			
	epository regist												
Display s	eparately refere	ed academic jo	ournal / refe	reed interr	national con	ference pape	rs from othe	r articles in	"Researchei	's list"			
🔲 Do not di	splay other arti	cles in "Resear	chers list"										
Change													
Change													
Change													
	is setting	ı all ach	ieveme	nt rec	ords w	ill he m	ade ava	ilable i	o rece	archm	an [RM	onenl	
* After th	iis setting	ı, all ach	ieveme	ent rec	ords w	ill be m	ade ava	ailable (o rese	archma	ap [RM	open].	
* After th													
* After th													
* After th													
* After th													
* After th													
* After th													
* After th													
* After th													

Open status for researchmap

Open status for researchmap





RM not provide : Do not provide any information to researchmap RM not open : Provide information to researchmap but not open to public

7

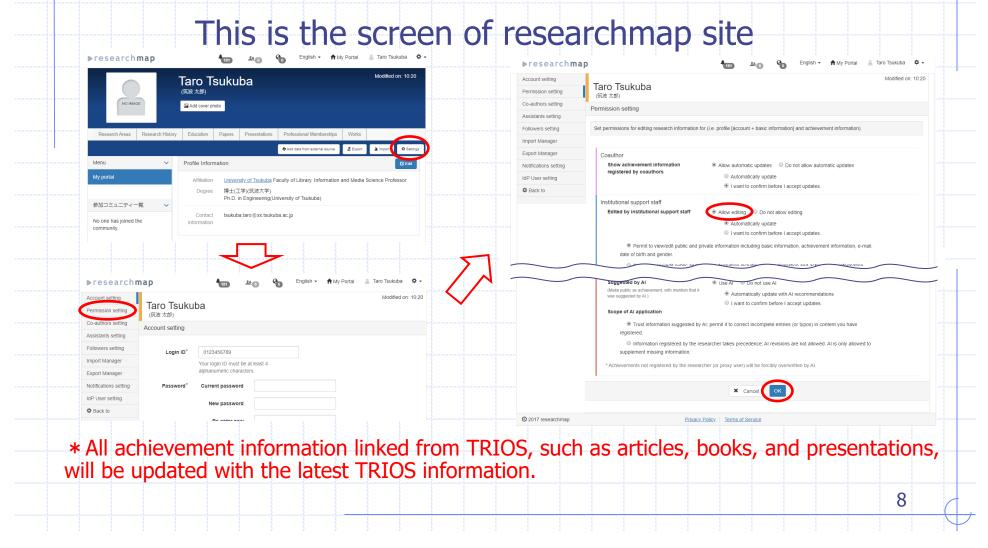
RM open : Provide information and open to public

RM open (researcher only) : Provide information to researchmap and open only to researcher

* To set your achievement information open to public from researchmap, the open status must be [Rm open].

To allow TRIOS to override existing information in researchmap

If you would like to override your achievement information in researchmap from TRIOS, login to the researchmap, select settings, select Permission setting, and select [Allow editing]. Finally push OK button.



Note:

- Restrictions on updating information
 - •Regarding the update of research achievements, research achievement information
 - that has been updated at least once on the researchmap by AI, the researcher himself or his agent, co-author is not updated.
 - Deleting the research achievement of TRIOS does not delete the information of researchmap.

9

Use correct e-mail address

- O tsukuba.taro.xy@u.tsukuba.ac.jp
- × tsukuba.taro.xy@u.tsukuba.ac.jp (Do not use Kanji-code)
- × tsukuba.taro.xy _at_ u.tsukuba.ac.jp

Use a full URL

O http://www.tsukuba.ac.jp/× www.tsukuba.ac.jp/

